Barrington Hills Police Pension Fund

Monthly Financial Report

For the Month Ended September 30, 2015

Prepared by:

Lauterbach & Amen, LLP

Barrington Hills Police Pension Fund

Table of Contents

	Starting
	on
	Page
Accountant's Compilation Report	1-1
Financial Statements	
Statement of Net Position - Modified Cash Basis	2-1
Statement of Changes in Net Position - Modified Cash Basis	2-2
Other Supplementary Information	
Cash and Investments - Pie Chart	3-1
Cash Analysis Report	4-1
Cash Analysis Report - Graph	5-1
Revenue Report	6-1
Expenses - Bar Chart	7-1
Expense Report	8-1
Member Contribution Report	9-1
Payroll Journal	10-1
Quarterly Vendor Check Report	11-1



October 27, 2015

Members of the Pension Board of Trustees Barrington Hills Police Pension Fund Barrington Hills, IL 60010-5102

We have compiled the accompanying modified cash basis statement of net position of the Barrington Hills Police Pension Fund as of September 30, 2015 and the related modified cash basis statement of changes in net position for the nine months then ended, and the accompanying other supplementary information as referred to in the table of contents. We have not audited or reviewed the accompanying financial statements and other supplementary information and, accordingly, do not express an opinion or provide any assurance about whether the financial statements and other supplementary information are in accordance with the modified cash basis of accounting.

Management is responsible for the preparation and fair presentation of the financial statements and other supplementary information in accordance with the modified cash basis of accounting and for designing, implementing, and maintaining internal controls relevant to the preparation and fair presentation of the financial statements and other supplementary information.

Our responsibility is to conduct the compilation in accordance with Statements for Standards and Review Services issued by the American Institute of Certified Public Accountants. The objective of a compilation is to assist the management in presenting financial information in the form of financial statements and other supplementary information without undertaking to obtain or provide any assurance that there are no material modifications that should be made to the financial statements and other supplementary information.

Management has elected to omit substantially all of the disclosures, Management Discussion and Analysis (MD&A), and Required Supplementary Information (RSI) required by the modified cash basis of accounting. If the omitted disclosures were included in the financial statements and other supplementary information, they might influence the user's conclusions about the Pension Fund's assets, liabilities, fund balance, revenues and expenses. Accordingly, these financial statements and other supplementary information are not designed for those who are not informed about such matters.

We are not independent with respect to the Barrington Hills Police Pension Fund.

Cordially,

Lauterbach & amen, LLP

Lauterbach & Amen, LLP



Barrington Hills Police Pension Fund Statement of Net Position - Modified Cash Basis As of September 30, 2015

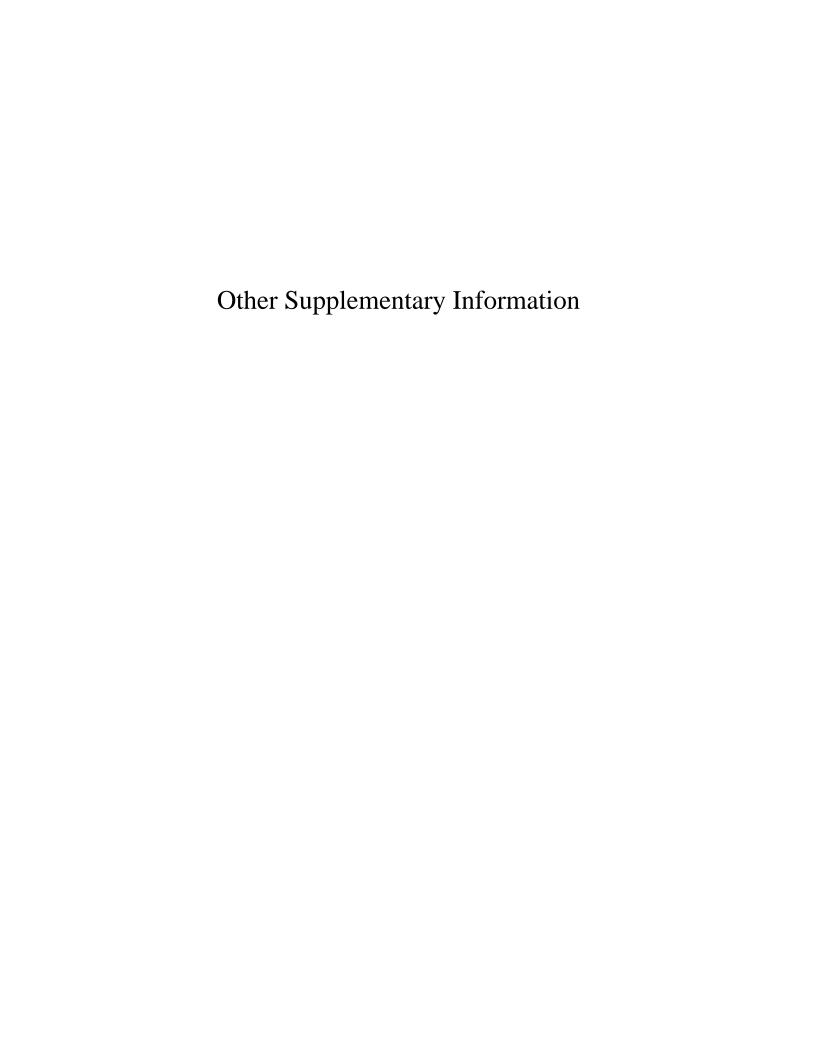
Assets

Cash and Cash Equivalents	\$ 117,906.59
Investments, at Fair Value	
Money Market Mutual Funds	166,117.76
Fixed Income	4,479,005.92
Mutual Funds	3,317,576.33
Total Cash and Investments	8,080,606.60
Accrued Interest	16,681.45
Due from Municipality	18,959.51
Prepaids	2,960.75
Total Assets	8,119,208.31
Liabilities	
Expenses Due/Unpaid	10,295.93
Total Liabilities	10,295.93
Net Position Held in Trust for Pension Benefits	8,108,912.38

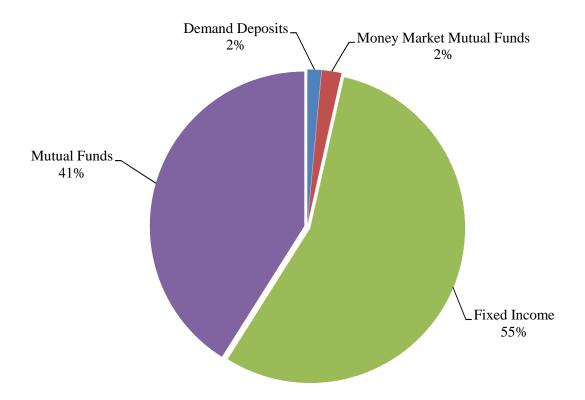
Barrington Hills Police Pension Fund Statement of Changes in Net Position - Modified Cash Basis For the Nine Months Ended September 30, 2015

Additions

Contributions - Employer Contributions - Employee Total Contributions	\$ 445,125.83 116,129.84 561,255.67
Total Collitibutions	
Investment Income	
Interest and Dividends Earned	99,867.02
Net Change in Fair Value	(214,632.45)
Total Investment Income	(114,765.43)
Less: Investment Expense	(17,603.79)
Net Investment Income	(132,369.22)
Total Additions	428,886.45
Deductions	
Administration	22,652.97
Benefits and Refunds	
Benefits	308,009.16
Refunds	0.00
Total Deductions	330,662.13
Change in Position	98,224.32
Net Position Held in Trust for Pension Benefits	
Beginning of Year	8,010,688.06
End of Period	8,108,912.38



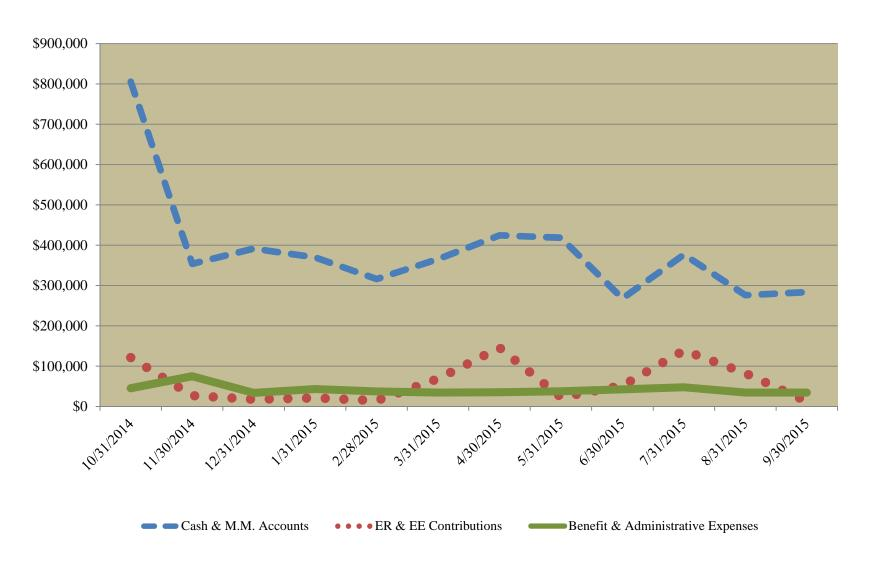
Barrington Hills Police Pension Fund Cash and Investments



Barrington Hills Police Pension Fund Cash Analysis Report For the Twelve Periods Ending September 30, 2015

Financial Institu	<u>utions</u>	10/31/14 Balance	11/30/14 Balance	12/31/14 Balance	1/31/15 Balance	2/28/15 Balance	3/31/15 Balance	4/30/15 Balance	5/31/15 Balance	6/30/15 Balance	7/31/15 <u>Balance</u>	8/31/15 Balance	9/30/15 <u>Balance</u>
CK - Harris Bank	#321-494-7	10,000	10,000	10,000	11,750	8,805	9,585	8,845	8,568	9,585	9,727	9,585	10,000
CK - Illinois Funds	#151600005	189,381	104,983	103,862	80,032	58,159	37,886	72,405	180,496	110,663	240,341	173,740	101,502
CK - Illinois Funds Reco	onciling Items	114,285	20,553	6,025	6,349	8,597	62,509	139,332	16,777	45,010	6,504	6,405	6,405
		313,666	135,536	119,888	98,131	75,560	109,980	220,581	205,842	165,258	256,572	189,730	117,907
MM - Charles Schwab	#7469-8825	407,149	138,206	152,124	152,124	158,358	171,718	172,843	181,680	70,260	70,260	36,137	90,824
MM - Charles Schwab	#1225-7340	84,806	80,392	119,738	119,738	82,407	84,323	31,283	31,283	32,516	50,253	50,253	75,293
		491,956	218,598	271,862	271,862	240,765	256,041	204,125	212,963	102,776	120,513	86,390	166,118
Totals		805,622	354,134	391,750	369,993	316,326	366,020	424,707	418,805	268,034	377,085	276,120	284,024
Contribution	nne												
Current Tax - Village	<u> </u>	107,144	14,242	5,818	8,763	2,297	56,358	132,734	10,558	38,144	126,292	69,980	_
Contributions - Current	Year	14,506	12,899	12,252	12,649	12,600	12,699	13,244	12,519	13,891	12,909	12,810	12,810
		121,649	27,142	18,070	21,412	14,896	69,057	145,978	23,077	52,035	139,201	82,790	12,810
Expenses	3												
Benefits		20,188	30,915	33,720	34,223	34,223	34,223	34,223	34,223	34,223	34,223	34,223	34,223
Refunds/Transfers of Ser	rvice	-	44,359	-	-	-	-	-	-	-	-	-	-
Administration		25,153			8,946	3,245	415	1,155	3,597	8,399	13,671	415	415
		45,341	75,273	33,720	43,169	37,468	34,638	35,378	37,820	42,622	47,894	34,638	34,638
Total Contributions less	Expenses	76,308	(48,132)	(15,649)	(21,757)	(22,572)	34,418	110,600	(14,743)	9,413	91,308	48,152	(21,828)

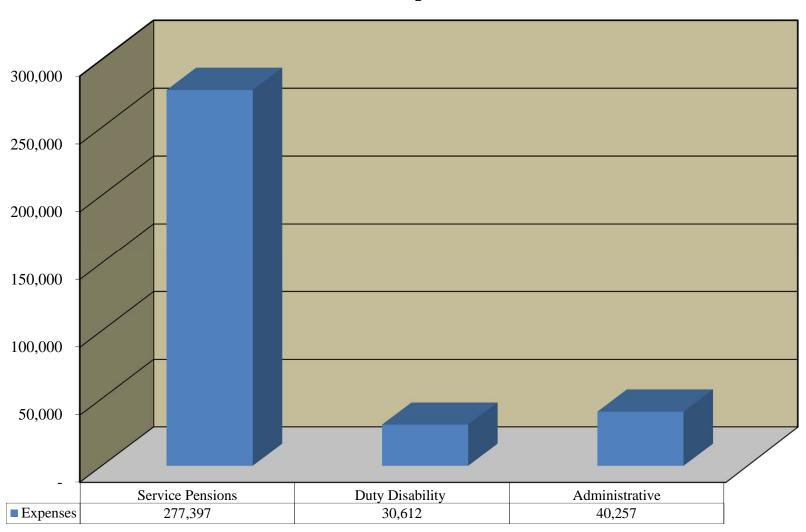
Barrington Hills Police Pension Fund Cash Analysis Summary



Barrington Hills Police Pension Fund Revenue Report as of September 30, 2015

	Received this Month	Received this Year
Revenues		
Municipal and Member Contributions		
Municipal Contributions		
41-210-00 - Current Tax - Village	0.00	445,125.83
	0.00	445,125.83
Member Contributions		
41-410-00 - Contributions - Current Year	12,810.06	116,129.84
	12,810.06	116,129.84
Total Municipal and Member Contributions	12,810.06	561,255.67
<u>Investment Income</u>		
Interest and Dividends		
43-103-01 - CK - Illinois Funds #1-516-0000-5798	4.69	29.20
43-252-01 - Fixed Income - Schwab #7469-8825	4,687.50	54,395.64
43-550-03 - Equity - Schwab #1225-7340	25,040.23	45,926.85
	29,732.42	100,351.69
Gains and Losses 44-252-01 - GL - Fixed Income - Schwab #7469-8825	40,139.13	31,005.43
44-550-03 - GL - Equity - Schwab #1225-7340	(144,098.90)	(245,637.88)
77 330 03 OE Equity Schwab #1223 7340	(103,959.77)	(214,632.45)
Other Income		(,, - , - ,
45-200-00 - Accrued Interest	454.47	(484.67)
49-000-01 - Other Income	0.00	0.00
	454.47	(484.67)
Total Investment Income	(73,772.88)	(114,765.43)
Total Revenues	(60,962.82)	446,490.24

Barrington Hills Police Pension Fund Expenses



Barrington Hills Police Pension Fund Expense Report as of September 30, 2015

	Expended this Month	Expended this Year
<u>Expenses</u>		
Pensions and Benefits		
51-020-00 - Service Pensions	30,821.90	277,397.10
51-030-00 - Non-Duty Disability Pensions	0.00	0.00
51-040-00 - Duty Disability Pensions	3,401.34	30,612.06
51-050-00 - Occupational Disease Pensions	0.00	0.00
51-060-00 - Surviving Spouse Pensions	0.00	0.00
51-070-00 - Children's Pensions	0.00	0.00
51-080-00 - Parent's Pensions	0.00	0.00
51-090-00 - Handicapped Annuitant Pensions	0.00	0.00
51-100-00 - Refund of Contributions	0.00	0.00
51-110-00 - Transfers to Other Pensions	0.00	0.00
	34,223.24	308,009.16
Administrative		
Professional Services		
52-170-01 - Actuarial Services	0.00	3,500.00
52-170-03 - Accounting & Bookkeeping Services	415.00	6,840.00
52-170-04 - Medical Services	0.00	1,200.00
52-170-05 - Legal Services	0.00	7,781.29
	415.00	19,321.29
Investment		
52-190-01 - Investment Manager/Advisor Fees	0.00	17,603.79
	0.00	17,603.79
Other Expense		
52-290-25 - Conference/Seminar Fees	0.00	1,900.00
52-290-34 - IDOI Filing Fee Expense	0.00	1,431.68
	0.00	3,331.68
Total Administrative	415.00	40,256.76
Total Expenses	34,638.24	348,265.92

Barrington Hills Police Pension Fund Member Contribution Report As of Month Ended September 30, 2015

Name	Thru Prior Fiscal Year	Current Fiscal Year	Service Purchase	Refunds	Total Contributions
		2002	1 0101100	Itelulus	
Baird, Brian D.	\$ 86,609.27	6,653.32	0.00	0.00	93,262.59
Borck, Todd M.	100,881.66	7,797.04	0.00	0.00	108,678.70
Caputo, Dominic V.	119,350.27	6,851.52	0.00	0.00	126,201.79
Colditz, Joseph S.	114,731.91	8,398.80	0.00	0.00	123,130.71
Currie, Jason D.	37,763.63	6,702.87	0.00	0.00	44,466.50
Deutschle, Gary	66,547.92	6,423.84	0.00	0.00	72,971.76
Hensler, Jeremy J.	71,299.88	6,752.42	0.00	0.00	78,052.30
Johnson, Mark E.	55,945.60	6,702.87	0.00	0.00	62,648.47
Kann, David M.	101,451.59	7,797.04	0.00	0.00	109,248.63
McKinney, Patrick J.	71,537.01	6,752.42	0.00	0.00	78,289.43
Parada, Sabas N.	63,362.32	6,702.87	0.00	0.00	70,065.19
Riedel, Ronald W.	108,626.82	7,797.04	0.00	0.00	116,423.86
Ruffin, Ronald L.	69,522.87	6,752.42	0.00	0.00	76,275.29
Semelsberger, Richard W.	136,950.08	9,117.20	0.00	0.00	146,067.28
Stokes, Erik E.	99,368.20	6,777.19	0.00	0.00	106,145.39
Underwood, Curt A.	117,021.59	8,150.98	0.00	0.00	125,172.57
·					
Total	1,420,970.62	116,129.84	0.00	0.00	1,537,100.46

Multiple Batch Report

Check Date

9/30/2015 1

SSN	Family ID	Employee Name Alt Payee Name	ACH Check#	Net Amount	Member Gross	Federal Tax
Duty Disabili	ity					
***-**1358						
	100511	Fernandez, Alexander	✓ 0	\$3,401.34	\$3,401.34	\$0.00
			***-**1358 Subtotal:	\$3,401.34	\$3,401.34	\$0.00
			Duty Disability Subtotal:	\$3,401.34	\$3,401.34	\$0.00
<u>Service</u>						
***-**1074						
	100513	Gallagher, Michael B.	✓ 0	\$4,646.78	\$5,602.83	\$956.05
			***-**1074 Subtotal:	\$4,646.78	\$5,602.83	\$956.05
***-**2873						
	103734	Hammelmann, Gary A.	✓ 0	\$4,952.94	\$5,610.08	\$657.14
			***-**2873 Subtotal:	\$4,952.94	\$5,610.08	\$657.14
***-**1667						
	103733	Murphy, Michael N.	✓ 0	\$6,821.46	\$7,921.67	\$1,100.21
			***-**1667 Subtotal:	\$6,821.46	\$7,921.67	\$1,100.21
***-**6816						
	100512	Prinner, Terry L.	✓ 0	\$4,655.12	\$5,200.88	\$545.76
			***-**6816 Subtotal:	\$4,655.12	\$5,200.88	\$545.76
***-**0193						
	100510	Schuld, Alfred W.	✓ 0	\$5,597.85	\$6,486.44	\$888.59
			***-**0193 Subtotal:	\$5,597.85	\$6,486.44	\$888.59

Barrington Hills Police Pension Fund

Multiple Batch Report

Check Date

9/30/2015 1

SSN	Family ID	Employee Name Alt Payee Name	ACH Check #	Net Amount	Member Gross	Federal Tax
			Service Subtot	al: \$26,674.15	\$30,821.90	\$4,147.75
Totals						
ACH Flag	Payments	Net Payment Total	Gross			Federal Tax
Yes	6	\$30,075.49	\$34,223.24			\$4,147.75
No	0	\$0.00	\$0.00			\$0.00
Grand Total	6	\$30,075.49	\$34,223.24			\$4,147.75

Barrington Hills Police Pension Fund Vendor Checks Report

Page 1

Vendor Name		Chk. No.	Check Date	Amount	
CHRIS KRZYSKO* Account No. 52-290-25	Description REIMB IPPAC TRAININ	30042 G	07/20/15 Amount 850.00	850.00	
			Subtotal	850.00	
LAUTERBACH & AMEN, LLF Account No. 52-170-01 52-170-03 52-170-03 52-170-03	Description INV#10787 FYE14 ACTU INV#10787 GASB 67/68 INV#11349 06/15 ACCTO INV#11349 06/15 PAYRO INV#11212 FYE14 IDOI	G SVC DLL	07/29/15 Amount 0.00 1,750.00 370.00 45.00 1,150.00 Subtotal	3,315.00	Electronic
KEVIN TU Account No. 52-170-04	Description IME 5.21.15 FERNANDE	30044 ZZ,A	07/30/15 Amount 600.00	600.00	
			Subtotal	600.00	
IPPFA Account No. 52-290-25	Description 2015 CTP 15-2 REG PAN	30045 IOS,G	07/31/15 Amount 750.00	750.00	Electronic
ROBBINS SCHWARTZ NICHO Account No. 52-170-05 52-170-05 52-170-05 52-170-05 52-170-05	OLAS LIFTON Description INV#262438 LEGAL SVO BOARD GOVERNANCE BOARD GOVERNANCE DEUTSCHLE DISAB DEUTSCHLE DISAB PA	PAST DUE	07/31/15 Amount 0.00 300.00 1,492.35 0.00 350.00	2,142.35	Electronic
WALL & ASSOCIATES Account No. 52-190-01	Description MGMT FEES 2Q15	30047	07/31/15 Amount 6,013.22	6,013.22	Electronic
			Subtotal	8,905.57	
LAUTERBACH & AMEN, LLI Account No. 52-170-03 52-170-03	Description INV#11847 07/15 ACCTO INV#11847 07/15 PAYRO		08/28/15 Amount 370.00 45.00	415.00	Electronic
			Subtotal	415.00	
LAUTERBACH & AMEN, LLF Account No. 52-170-03 52-170-03	Description INV#12265 08/15 ACCTO INV#12265 08/15 PAYRO		09/14/15 Amount 370.00 45.00	415.00	Electronic
			Subtotal	415.00	
			TOTAL	14,500.57	